MIDI Settings

The term MIDI is an acronym for Musical Instrument Digital Interface, an international standard for connecting musical instruments, computers, and other devices to allow the exchange of performance data.

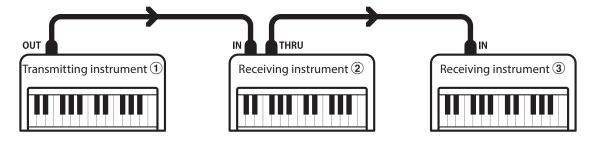
■MIDI terminals

MIDI terminal	Function		
MIDI IN Receiving note, program change, and other data.			
MIDI OUT	Sending note, program change, and other data.		

■ MIDI channels

MIDI uses channels to exchange data back and forth between MIDI devices. There are receive (MIDI IN) and transmit (MIDI OUT) channels. Most musical instruments or devices with MIDI functions are equipped with both MIDI IN and OUT jacks and are capable of transmitting and receiving data via MIDI. The receive channels are used to receive data from another MIDI device and the transmit channels are used to transmit data to another MIDI device.

The illustration below shows three musical instruments, connected together using MIDI.



Transmitting instrument 1 sends transmit channel and keyboard information to receiving instruments 2/3. The information arrives at the receiving instruments 2/3.

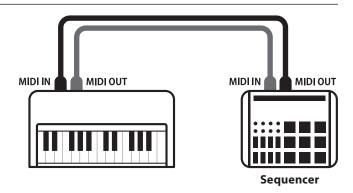
Receiving instruments 2/3 will respond to MIDI data that is sent if their receive channel is the same as the transmit channel of the transmitting instrument 1.

If the channels do not match, then the receiving instruments 2/3 will not respond to any data that is sent.

For both receiving and transmitting, channels 1-16 can be used.

■ Recording/playing with a sequencer

When connected to a sequencer, the KDP110 digital piano can be used to record and playback multi-track songs, with separate sounds playing simultaneously on each channel.



MIDI Settings

■ MIDI functions

The KDP110 digital piano supports the following MIDI functions:

Transmit/receive note information

Transmit/receive note information from a MIDI-connected musical instrument or device.

Transmit/receive channel settings

Specify transmit/receive channels within the range of 1 to 16.

Transmit/receive exclusive data

Transmit/receive front panel or menu function settings as exclusive data.

Multi-timbral mode setting

Receive multiple channel MIDI data from a MIDI-connected musical instrument or device.

* Multi-timbral mode setting must be enabled.

Transmit/receive Program Change number

Transmit/receive program change data to/from a MIDIconnected musical instrument or device.

Transmit/receive pedal data

Transmit/receive sustain, sostenuto, and soft pedal data from a MIDI-connected musical instrument or device.

Receive volume data

Receive MIDI volume data sent from a MIDI-connected musical instrument or device.

* Please refer to the 'MIDI Implementation Chart' on page 8 for further information regarding the MIDI capabilities of the KDP110 digital piano.

■MIDI settings

Function name	Explanation	Default setting
Transmit Program Change Number	Specify whether or not program change information is sent when sounds are changed. Send a MIDI program change number from 1 to 128.	On
MIDI Channel	Specify the channel used to transmit/receive MIDI information.	1ch
Local Control	Specify whether or not internal sounds will be heard when the keyboard is pressed.	On
Multi-timbral mode	Specify whether or not MIDI information can be received on more than one channel.	Off

MIDI Settings

1 Transmit MIDI Program Change

The Send Program Change Number setting determines whether or not the KDP110 digital piano will transmit program change information when sounds are changes. It is also possible to transmit a program change number (ranging from 1 to 128) in order to change the sound of an external MIDI device.

■ Transmit MIDI Program Change settings

Transmit PGM#	Explanation	Key
Off	The instrument will NOT transmit program change numbers when changing sounds.	C#3
On (default)	The instrument will transmit program change numbers when changing sounds.	D#3

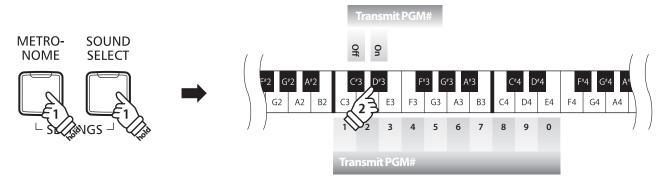
■ Changing the Transmit MIDI Program Change setting

Press and hold the METRONOME and SOUND SELECT buttons, then press the key assigned to the desired Transmit MIDI Program Change setting.

■ Sending a Program Change number

Press and hold the METRONOME and SOUND SELECT buttons, then enter the desired program change number to send using the number keys indicated below.

- * Program change numbers are specified as three digits within the range of 001 128.
- * The program change number will be transmitted automatically when the key for the third digit number is pressed.



Example: Transmit PGM#064

Enter 0, 6, then 4

MIDI Settings

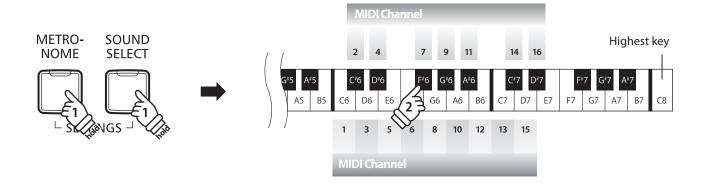
2 MIDI Channel (transmit/receive)

The MIDI Channel setting allows the transmit/receive channel to be specified. The selected channel will function as both the transmit and receive channel (separate transmit/receive channels cannot be specified).

■ Changing the MIDI Channel setting

Press and hold the METRONOME and SOUND SELECT buttons, then press the key assigned to the desired MIDI channel.

- * The MIDI channel can be specified within the range of 1-16.
- * The MIDI channel is automatically set to '1' when the instrument is turned on (default setting).



MIDI Settings

3 Local Control

The Local Control setting determines whether the instrument will play an internal sound when the keys are pressed. This setting is useful when using the KDP110 digital piano to control an external MIDI device.

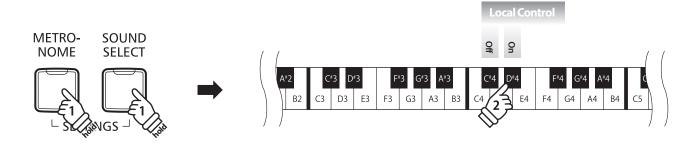
■Local Control settings

Local Control	Explanation	Key
Off	The instrument will transmit information to an external MIDI device only.	C#4
On (default)	The instrument will play an internal sound and transmit information to an external MIDI device.	D#4

■Changing the Local Control setting

Press and hold the METRONOME and SOUND SELECT buttons, then press the key assigned to the desired Local Control setting.

* Any changes made to the Local Control setting will remain until the power is turned off.



MIDI Settings

4 Multi-timbral Mode

The Multi-timbral mode setting determines whether or not the KDP110 digital piano is able to receive MIDI information on more than one MIDI channel simultaneously. This allows the instrument to play back multi-track, multi-timbral performance data sent from an external MIDI device.

■ Multi-timbre settings

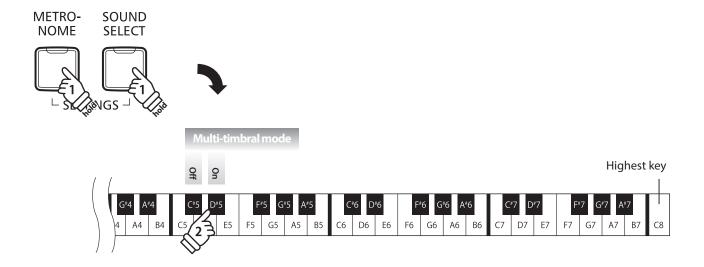
Multi-timbre	Explanation	Key
Off (default)	Multi-timbral mode disabled	C#5
On	Multi-timbral mode enabled*	D#5

^{*} Please refer to the 'Program Change Number List' on page 7.

■Changing the Multi-timbral mode setting

Press and hold the METRONOME and SOUND SELECT buttons, then press the key assigned to the desired Multi-timbre setting.

^{*} MIDI data received through channel 10 will not be performed when Multi-timbre is enabled.



Program Change Number List

■Program Change Number List

C	Multi-timbral mode Off	Multi-timbral mode On		
Sound name	Program number	Program number	Bank MSB	Bank LSB
Concert Grand	1	1	121	0
Studio Grand	2	1	121	1
Mellow Grand	3	1	121	2
Modern Piano	4	2	121	0
Classic E.Piano	5	5	121	0
Modern E.Piano	6	6	121	0
Jazz Organ	7	18	121	0
Church Organ	8	20	121	0
Harpsichord	9	7	121	0
Vibraphone	Vibraphone 10		121	0
String Ensemble 11		49	121	0
Slow Strings	12	45	95	1
Choir	Choir 13		121	0
New Age Pad	New Age Pad 14		121	0
Atmosphere	15	100	121	0

MIDI Implementation Chart

■Kawai KDP110 digital piano

Date: August 2017 Version: 1.0

F	unction	Transmit	Receive	Remarks
Destruktion of	At power-up	1	1	
Basic channel	Settable	1 - 16	1 - 16	
	At power-up	Mode 3	Mode 1	** Omni mode is on at power-up.
Mode	Message	×	Mode 1, 3**	Omni mode can be turned off through MIDI channel setting
	Alternative	*****	×	operations.
Note number		15 - 113*	0 - 127	¥ 15 112 in alcoding a transport
Note number	Range	*****	0 - 127	* 15 - 113, including transpose
Vala site.	Note on	0	0	
Velocity	Note off	0	0	
Afternacion	Key specific	×	×	
After touch	Channel specific	×	×	
Pitch bend		×	×	
	7 64	× (Right pedal)	0	Volume Damper pedal
Control change	66	(Middle pedal)	0	Sostenuto pedal
	67	○ (Left pedal)	0	Soft pedal
Program change		O (0 - 127)	0	(Please refer to the 'Program
settable range		*****		Change Number List' [page 7])
Exclusive		0	0	Transmission can be selected
	Song position	×	×	
Common	Song selection	×	×	
	Tune	×	×	
Real time	Clock	×	×	
nedi tiiile	Commands	×	×	
Other functions	Local On / Off	×	0	
	All notes Off	×	0	
	Active sensing	×	0	
	Reset	×	×	
Remarks				

Mode 1: omni mode On, Poly Mode 3: omni mode Off, Poly Mode 2: omni mode On, Mono Mode 4: omni mode Off, Mono ○: Yes ×: No